

Talent Academy 2023 Preparation Notes and Checklist for Year 5 Dance Applicants International Baccalaureate Career-related Programme (IBCP) DSA-JC and Non-DSA

No.	Items	Page
1.	Checklist of Submission of Supporting Documents via the TA Portal	2
2.	Preparation Notes for Portfolio Submission via the TA Portal	3
3.	Entrance Tests – Information for Non-DSA applicants	4
4.	Audition Details for Shortlisted Applicants only	5 – 7
5.	Annex A – Attire and Poses for the 4R photographs and Attire for Audition Day	8
6.	Annex B – Guide to uploading and compressing videos and/or documents for submissionvia the TA Portal	9

TALENT ACADEMY 2023

(A) Checklist

(A.1) for Submission of Supporting Documents to be uploaded via the TA Portal

- It takes about 45 minutes to 1 hour to complete the entire application for **ONE** (1) artform, provided that the portfolio submission and all supporting documents have been prepared in advance.
- Submit your applications early, as the TA Portal may experience slower connectivity due to high traffic towards the close of the application period.
- There will be no extension of deadline for submission of application. Incomplete applications will be disqualified. Appeals for late submissions will <u>not</u> be considered.

S/N	Category		Document Title
		(1) Applicant's Identification Docum	nent
		Singaporeans	Birth Certificate or Citizenship Certificate
1.	DSA-JC	Singapore Permanent Residents	Passport and Re-Entry Permit
1.	DONJE	Foreigners residing in Singapore	Passport and Dependant or Student Pass
		 (2) 1 Recent Passport-Sized Colour Should be taken against pla Do not upload a full-length (3) Academic Results Sec 3E or 4NA EOY result s (4) Mother Tongue Language In-Lie (5) Mother Tongue Language Exemption Instructions: Upload items (1) and (2) dire Save documents for Items (3) Upload folder to Google Drive 	Photograph ain white background. photograph.
2.	Non-DSA	(1) Applicant's Identification Docum	nent
		Singaporeans	Birth Certificate or Citizenship Certificate
		Singapore Permanent Residents	Passport and Re-Entry Permit
		Foreigners residing in Singapore	Passport and Dependant or Student Pass
		document. Instructions: Upload items (1) and (2) dire Upload Item (3) to Google Dr	ain white background. photograph.

TALENT ACADEMY 2023

(B) Preparation Notes for Portfolio Submission in Dance IBCP (for <u>all</u> applicants)

SOTA offers a holistic dance education through a mind-body approach. Ballet and Contemporary Dance form the basis of our physical training, and dance genres such as Chinese Dance, Malay Dance, and Indian Dance are introduced in Dance Contextual Studies and Dance Analysis. Composition and improvisation modules also allow students to hone and develop their creative voice.

SOTA offers the IB Career-related Programme (IBCP) in Year 5 and 6. IBCP students will engage in a programme of study and will equip them with transferable and lifelong skills in applied knowledge, critical thinking, communication, and cross-cultural engagement as they prepare for professional pathways and vocations in the arts.

SOTA's IBCP qualification is recognized by arts colleges and conservatories worldwide. For a list of recognized institutions, visit <u>https://www.sota.edu.sg/why-sota/ib</u>.

To apply, you will need to meet the following pre-requisites:

- Extensive training in Classical Ballet
- Extensive training in Contemporary Dance
- A high degree of self-motivation and self-discipline to embrace all aspects of dance
- Theoretical knowledge and understanding of diverse dance forms
- Advanced ability to analyze and investigate diverse dance genres
- Advanced ability to choreograph in a variety of dance styles
- Excellent standard of English (spoken and written)
- An interest in dance as a language for expression and communication is also essential

(B.1) What to Submit for the Dance Portfolio

3 Items to Submit	Description
(A) 1-minute solo dance video	 (A) 1-minute solo dance video A recording of you performing a <u>solo</u> Ballet or Contemporary dance. If the choreography requires a partner, only you will be assessed.
(B) Dance Exercise 1 video	 (B) Dance Exercise 1 video View and Learn the Dance Exercise 1 via this link: <u>https://www.sota.edu.sg/admissions/talent-academy/ta-dsajc-da-exercises</u> Record a video of you performing the dance exercise.
(C) 2 Photos	 <u>Attire</u> Plain, form fitting dance-practice gear (refer to Annex A). (C) 2 Photos 2 recent 4R full-length photos of you dressed in your dance attire, and in the dance poses as shown in Annex A. File type: .jpeg, .jpg
How to Submit	 Save the 3 items in 1 folder. Folder Name: Your Full Name. Upload the folder to Google Drive. Privacy Setting: ensure that it is set to 'Anyone with the link'. Paste the shared link on the TA Portal in the 'Uploaded to External Site URL' field.
Notes	 Supporting documents, portfolios, and photographs submitted for shortlisting will be retained for the school's records. Certificates, achievement records, testimonials, recommendation letters are not required.

TALENT ACADEMY 2023

(C) Entrance Tests – Information for <u>Non-DSA</u> IBCP applicants

You may refer to the local GCE 'O' level assessment books for the following subjects to familiarise yourself with the topics and exercises.

The entrance tests will be scheduled on 20 June. Only shortlisted Non-DSA applicants are required to take the tests.

More information will be shared with shortlisted candidates on how the tests will be conducted.

Test	Information
English Comprehension and Writing	 You will be given 5 minutes to read the instructions carefully, and 1 hour 15 minutes to complete the test. Based on an expository text, candidates will answer a variety of questions testing close. reading and comprehension skills, vocabulary in context and the use of language for impact. Based on an expository text, students will respond to an author's key arguments.
Mathematics	 You will be given 5 minutes to read the instructions carefully, and 1 hour 30 minutes to complete the test. No calculator or Graphic Display Calculator is allowed. Formula Booklet will be provided. Candidates must complete 10 problem-solving questions that carry a total of 80 marks. The topics that will be covered are as follows: Prior Knowledge of Year 1 to 4 Mathematics (Elementary Mathematics and some Additional Mathematics) is required Functions and Graphs Quadratic Functions and Graphs Logarithms Trigonometry: Identities, Double Angle Formula and Trigonometric Graphs Differentiation of Polynomials, Exponential and Logarithmic Functions Applications of Differentiation: Increasing and Decreasing Functions and Equations of Tangents and Normals Applications of Integration: Area

(D) Audition Details

(D.1) What You Will Experience During the Talent Academy

You will be required to participate in and complete the following compulsory activities in SOTA:

- 1. Entrance Tests (for Non-DSA candidates only)
- Panel Interview and Online Questionnaires (no preparations required) 2.
- 3. Dance Auditions:

 - a. Ballet Classb. Contemporary Dance Class
 - c. Creative and Writing Taskd. Art form interview

Note: Although pre-audition video submitted can be in any genre of dance, all shortlisted applicants will undergo the above-mentioned activities in the Talent Academy.

D.2) How to Prepare for Dance Audition

Preparation for the Audition	 Practise Exercise 1 and check that you get stronger, more flexible and gain more control each time you practise. Practise learning different exercise combinations in Ballet and Contemporary Dance (e.g., from online dance classes).
On the Dance Audition Day	 Come with an open mind; be ready and willing to try the activities prepared for you at the audition. Be dressed in the appropriate gear and be neatly groomed. Approach the audition as you would a public performance.
Attire (Annex A)	Female • Leotard (any colour) • Convertible ballet tights or leggings (cut out at the soles) • Ballet/dance slippers • A towel and something to keep warm (e.g., a tracksuit) • Hair should be pulled away from the face and neatly tied into a bun Male • Form-fitting sleeveless top (any colour) • Opaque coloured tights /bicycle shorts • White socks (lightweight sport socks – above ankle, below calf muscle) • Canvas ballet flats/dance slippers • A towel and something to keep warm (e.g., a tracksuit) • Hair should be neatly groomed

(D.3) What to Bring

Entrance Tests (Non-DSA/Grade 10 candidates only)	 A copy of your TA Schedule. Student Concession Card (studying in Singapore) or a copy of your Passport (residing overseas) All writing materials will be provided for you.
TA Schedule 1 (Page 7)	 A copy of your TA Schedule. Student Concession Card (if you're studying in Singapore) or a copy of your Passport (residing overseas). Come in your audition attire (Annex A). You may wear a sweater/jacket and skirt/pants over your audition attire as you will be in air-conditioned venues.
TA Schedule 2 (Page 7)	 A copy of your TA Schedule. Student Concession Card (if you're studying in Singapore) or a copy of your Passport (residing overseas). Wear comfortable clothing. Bring a sweater/jacket as you will be in air-conditioned venues. Wear comfortable clothing. Bring a sweater/jacket as you will be in air-conditioned venues. No shorts/short skirts, singlets, sandals or slippers are allowed.
Note	 Food The canteen will be operating from 21 June – 23 June. At least 1 halal stall and 1 drink stall will be operating (vegetarian stall not opened). You may bring packed food and drink. Movement & Safety A group of SOTA students will be accompanying you throughout your day in SOTA. You will also be with a group of other candidates. Always remain with your group. Always inform one of the SOTA students if you need to use the restroom or if you have left any items at the previous venue. Most importantly, have fun and make friends. Release from SOTA All candidates who have completed all scheduled activities for the day will return to the assembly hall. When you're ready to leave, present your TA schedule to the SOTA staff. The SOTA staff attending to you will stamp and date your release time on your TA Schedule. Make your way to the level 5 gantry to exit the school. You will be asked to show your TA schedule by the security officer at the gantry for proof of stamp and release time. You are strictly not allowed to use your mobile phone for the entire duration of the TA.

(D.4) How to Read Your TA Schedule

Below is a sample of the downloaded TA Schedule.

Name :	Talent Academy 2023 Schedule
Index No :	
TA Schedule 1	TA Schedule 2
Date	Date
Reporting Time	Reporting Time
Release Time	Release Time
Warm-Up Time (Music performance only)	Group
Solo Performance Time (Music performance only)	Panel
TA Schedule 3 (Not Applicable)	TA Schedule 4 (Not Applicable)
Date	Date
Reporting Time	Reporting Time
Release Time	Release Time
Warm-Up Time (Music performance only)	Group
Solo Performance Time (Music performance only)	Panel

A. How to Read Your Schedule

TA Schedule 1

- Dance: Group activities, performance and interview. Wear your dance attire.
- Film: Group activities, audition and interview. Bring your portfolio.
- Literary Arts: Group activities, portfolio presentation and interview. Bring your portfolio.
- Music (Creating): Group activities and interview.
- Music (Performance): Group activities, solo performance and interview. Bring your instrument.
- Theatre: group activities, monologue presentation and interview.
- Visual Arts: Group activities. Materials provided. Online Questionnaires. No preparations required.

TA Schedule 2

- Dance, Film, Literary Arts, Music, Theatre: Panel interview and Online Questionnaires. No preparation required.
- Visual Arts: portfolio presentation and interview. Bring your portfolio. Panel interview. No preparation required.

B. What to Bring for verification of candidates

- Candidates studying in Singapore Student Concession card (school issued ezlink card).
- Candidates studying overseas a copy of your passport.

C. Things to Note

- Refer to the <u>TA Notes</u> for more information on what to prepare and bring.
- Check the 'Announcement' page via the TA Portal for more information about your TA.


D. Reporting Venue

• Level 2 (Ground Floor) in front of the escalator.


Annex A

Attire and Poses for the 4R photographs Attire for Audition Day


Female Applicants



Male Applicants







Annex B

Guide to uploading and compressing videos and/or documents for submission via the TA Portal

1. How do I upload videos and files to Google drive?

You may refer to the Google Support page for assistance

Direct Link:

https://support.google.com/drive/answer/2424368?co=GENIE.Platform%3DDesktop&hl=en

Google Search Engine

In google search engine, type the following keywords: How to upload files or folders to google drive

2. How do I upload videos to YouTube?

You may refer to the YouTube Support page for assistance

Direct Link:

https://support.google.com/youtube/answer/57407?hl=en&ref_topic=7505892

Google Search Engine

In google search engine, type the following keywords: How to upload video to YouTube

3. How do I convert, compress or merge documents to PDF?

There are many free online websites you can use. Below are a few suggestions. Please note that SOTA is not affiliated to any of these sites. The links below will bring you to an external website not hosted by SOTA.

Convert word document to pdf document

- a. www.freepdfconvert.com
- b. https://smallpdf.com/word-to-pdf

Compress / Resize pdf documents

a. http://www.ilovepdf.com/compress_pdf

Merge individual pdf documents into 1 document

b. http://www.ilovepdf.com/merge_pdf